

**ON Semiconductor®** 

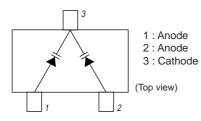
# ON Semiconductor DATA SHEET

SVC236 — Varactor Diode for FM Receiver Electronic Tuning Use

## **Features**

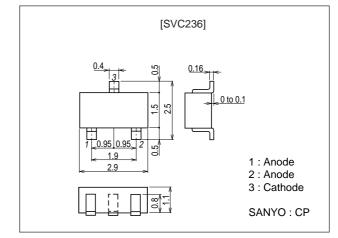
- · Low voltage (6.5V).
- Twin type varactor diode with good large-signal characteristics for FM receiver electronic tuning use.
- Very small package permits SVC236-applied sets to be compact and slim.
- Can be also provieded in tape reel package and automatic insertion is supported.
- High capacitance ratio (V<sub>R</sub>=1.0 to 6.5V).

## **Electrical Connection**



## **Package Dimensions**

unit : mm 1169A



# **Specifications**

## Absolute Maximum Ratings at Ta=25°C

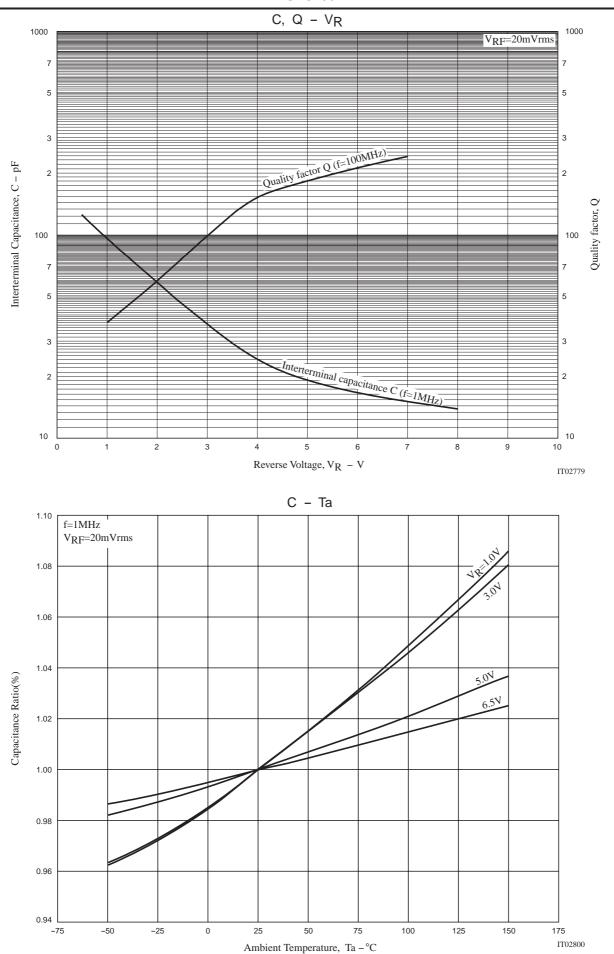
Parameter	Symbol	Conditions	Ratings	Unit
Reverse Voltage	٧R		16	V
Junction Temperature	Tj		125	°C
Storage Temperature	Tstg		-55 to +125	°C

### Electrical Characteristics at Ta=25°C

Parameter	Symbol	Conditions	Ratings			Unit
			min	typ	max	Unit
Breakdown Voltage	V(BR)R	I <sub>R</sub> =10μA	16			V
Reverse Voltage	IR	V <sub>R</sub> =10V			50	nA
Interterminal Capacitance*	C1V	V <sub>R</sub> =1.0V, f=1MHz*	92.07		102.12	pF
	C3.0V	V <sub>R</sub> =3.0V, f=1MHz	35.14		41.98	pF
	C6.5V	V <sub>R</sub> =6.5V, f=1MHz	14.44		16.84	pF
Quality Factor	Q	V <sub>R</sub> =3.0V, f=100MHz	70			
Capacitance Ratio	CR	C1.0V / C6.5V	5.0			
Matching Tolerance	ΔCm	V <sub>R</sub> =1.0V, 3.0, 6.5, f=1MHz (Cmax-Cmin) / Cmin×100			3.0	%

Note)\*: Capacitance value per each diode. \*: 1MHz signal: 20mVnms

Marking: ZV



ON Semiconductor and the ON logo are registered trademarks of Semiconductor Components Industries, LLC (SCILLC). SCILLC reserves the right to make changes without further notice to any ON Semiconductor and the ON logo are registered trademarks of semiconductor Components industries, LLC (SCILLC). SCILLC reserves the light to make changes without further hotice to any products herein. SCILLC makes no warranty, representation or guarantee regarding the suitability of its products for any particular purpose, nor does SCILLC assume any liability arising out of the application or use of any product or circuit, and specifically disclaims any and all liability, including without limitation special, consequential or incidental dranages. SCILLC strives to supply high-reliability products and recommends adopting safety measures when designing equipment to avoid accidents or malfunctions. Such measures include but are not limited to protective circuits and error prevention circuits for safe design, redundant design, and structural design. "Typical" parameters which may be provided in SCILLC data sheets and/or specifications protective circuits and error prevention circuits for sare design, redundant design, and structural design. Typical parameters which may be provided in SCILLC data sneets and/or specifications and actual performance may vary over time. All operating parameters, including "Typicals," must be validated for each customer application by customer's technical experts. SCILLC shall not be held liable for any claim or suits with regard to a third party's intellectual property rights which has resulted from the use of the technical information and products mentioned above. SCILLC does not convey any license under its patent rights nor the rights of others. SCILLC products are not designed, intended, or authorized for use as components in systems intended for surgical implant into the body, or other applications intended to support or sustain life, or for any other application in which the failure of the SCILLC product could create a situation where personal injury or death may occur. Should Buyer purchase or use SCILLC products for any such unintended or unauthorized application, Buyer shall indemnify and hold SCILLC and its officers, employees, subsidiaries, affi liates, and distributors harmless against all claims, costs, damages, and expenses, and reasonable attorney fees arising out of, directly or indirectly, any claim of personal injury or death associated with such unintended or unauthorized use, even if such claim alleges that SCILLC was negligent regarding the design or manufacture of the part SCILLC is an Equal Opportunity/Affi rmative Action Employer. This literature is subject to all applicable copyright laws and is not for resale in any manner.

#### **PUBLICATION ORDERING INFORMATION**

#### LITERATURE FULFILLMENT:

Literature Distribution Center for ON Semiconductor P.O. Box 5163, Denver, Colorado 80217 USA Phone: 303-675-2175 or 800-344-3860 Toll Free USA/Canada Fax: 303-675-2176 or 800-344-3867 Toll Free USA/Canada

Email: orderlit@onsemi.com

N. American Technical Support: 800-282-9855 Toll Free USA/Canada

Europe, Middle East and Africa Technical Support:

Phone: 421 33 790 2910

Japan Customer Focus Center Phone: 81-3-5773-3850

ON Semiconductor Website:www.onsemi.com

Order Literature: http://www.onsemi.com/orderlit

For additional information, please contact your local Sales Representative