

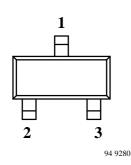
## Silicon PNP Planar RF Transistor

#### Applications

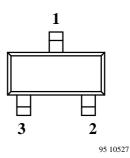
Self-oscillating ultrahigh frequency mixer stages

#### Features

- High blocking voltages
- Transition frequency:  $f_T = 1$  GHz



S869T Marking: 869 Plastic case (SOT 23) 1= Collector; 2= Base; 3= Emitter



S869TR Marking: 69R Plastic case (SOT 23) 1= Collector; 2= Base; 3= Emitter

## **Absolute Maximum Ratings**

Parameters	Symbol	Value	Unit
Collector-base voltage	-V <sub>CBO</sub>	40	V
Collector-emitter voltage	-V <sub>CEO</sub>	35	V
Emitter-base voltage	-V <sub>EBO</sub>	3	V
Collector current	-I <sub>C</sub>	30	mA
Total power dissipation $T_{amb} \le 20^{\circ}C$	P <sub>tot</sub>	200	mW
Junction temperature	Tj	150	°C
Storage temperature range	T <sub>stg</sub>	-65 to +150	°C

## **Maximum Thermal Resistance**

Parameters	Symbol	Value	Unit
Junction ambient on glass fibre printed board $(25 \times 20 \times 1.5) \text{ mm}^3$ plated with 35 µm Cu	R <sub>thJA</sub>	450	K/W

## **Electrical DC Characteristics**

 $T_{amb} = 25^{\circ}C$ 

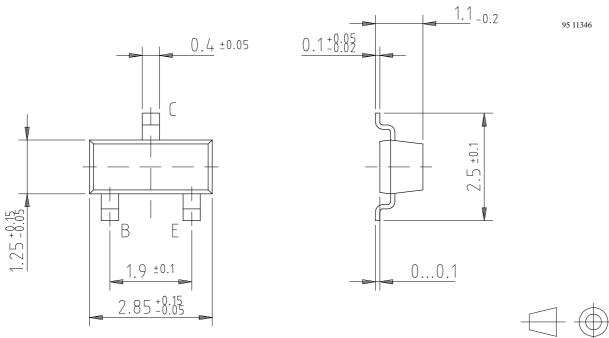
Parameters / Test Conditions	Symbol	Min.	Тур.	Max.	Unit
Collector-emitter cut-off current $-V_{CE} = 40 \text{ V}, V_{BE} = 0$	-I <sub>CES</sub>			100	μΑ
Collector-base cut-off current $-V_{CB} = 20 \text{ V}, I_E = 0$	-I <sub>CBO</sub>			100	nA
Emitter-base cut-off current $-V_{EB} = 3 V, I_C = 0$	-I <sub>EBO</sub>			10	μΑ
Collector-emitter breakdown voltage $-I_C = 1 \text{ mA}, I_B = 0$	-V <sub>(BR)CEO</sub>	35			v
DC forward current transfer ratio $-V_{CE} = 10 \text{ V}, -I_{C} = 3 \text{ mA}$	h <sub>FE</sub>	25	50		

## **Electrical AC Characteristics**

Parameters / Test Conditions	Symbol	Min.	Тур.	Max.	Unit
Transition frequency $-V_{CE} = 10 \text{ V}, -I_C = 3 \text{ mA}, \text{ f} = 300 \text{ MHz}$	f <sub>T</sub>		1		GHz
Collector-base capacitance $-V_{CB} = 10 \text{ V}, \text{ f} = 1 \text{ MHz}$	C <sub>cb</sub>		0.4		pF
Noise figure $-V_{CE} = 10 \text{ V}, -I_C = 3 \text{ mA}, Z_S = 50 \Omega, Z_L = 500 \Omega, f = 800 \text{ MHz}$	F		4.2	5.0	dB
$            Power gain \\ -V_{CE} = 10 \text{ V}, -I_C = 3 \text{ mA},  \text{Z}_S = 50  \Omega,  \text{Z}_L = 500  \Omega, \\ \text{f} = 800  \text{MHz}                                    $	G <sub>pb</sub>		14.5		dB



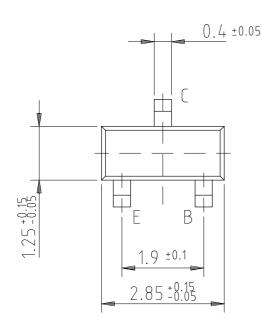
#### **Dimensions of S869T in mm**

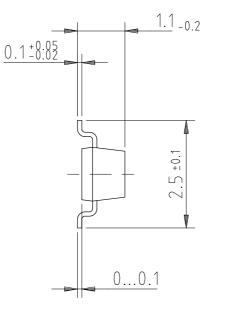




95 11347

#### **Dimensions of S869TR in mm**







technical drawings according to DIN specifications

# S869T/S869TR

## **Ozone Depleting Substances Policy Statement**

#### It is the policy of **TEMIC TELEFUNKEN microelectronic GmbH** to

- 1. Meet all present and future national and international statutory requirements.
- 2. Regularly and continuously improve the performance of our products, processes, distribution and operating systems with respect to their impact on the health and safety of our employees and the public, as well as their impact on the environment.

It is particular concern to control or eliminate releases of those substances into the atmosphere which are known as ozone depleting substances (ODSs).

The Montreal Protocol (1987) and its London Amendments (1990) intend to severely restrict the use of ODSs and forbid their use within the next ten years. Various national and international initiatives are pressing for an earlier ban on these substances.

**TEMIC TELEFUNKEN microelectronic GmbH** semiconductor division has been able to use its policy of continuous improvements to eliminate the use of ODSs listed in the following documents.

- 1. Annex A, B and list of transitional substances of the Montreal Protocol and the London Amendments respectively
- 2. Class I and II ozone depleting substances in the Clean Air Act Amendments of 1990 by the Environmental Protection Agency (EPA) in the USA
- 3. Council Decision 88/540/EEC and 91/690/EEC Annex A, B and C (transitional substances) respectively.

**TEMIC** can certify that our semiconductors are not manufactured with ozone depleting substances and do not contain such substances.

We reserve the right to make changes to improve technical design and may do so without further notice. Parameters can vary in different applications. All operating parameters must be validated for each customer application by the customer. Should the buyer use TEMIC products for any unintended or unauthorized application, the buyer shall indemnify TEMIC against all claims, costs, damages, and expenses, arising out of, directly or indirectly, any claim of personal damage, injury or death associated with such unintended or unauthorized use.

TEMIC TELEFUNKEN microelectronic GmbH, P.O.B. 3535, D-74025 Heilbronn, Germany Telephone: 49 (0)7131 67 2831, Fax number: 49 (0)7131 67 2423