

SDB0540

Schottky Barrier Diode

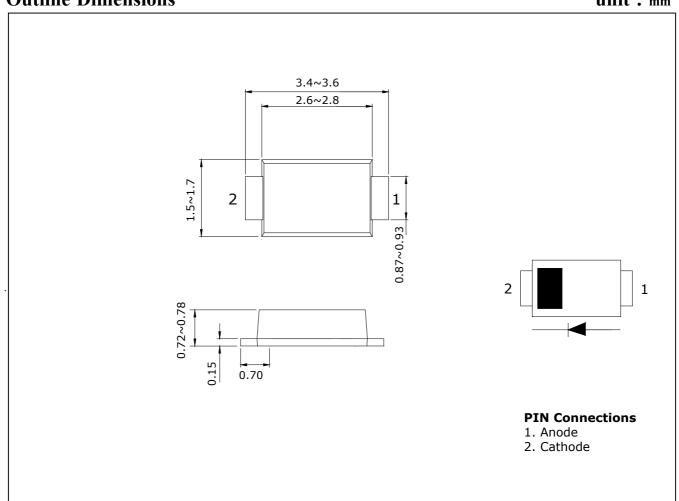
Features

- Low power rectified
- Silicon epitaxial type
- High reliability

Ordering Information

Type No.	Marking	Package Code	
SDB0540	540	SOD-123	

Outline Dimensions unit: mm



KSD-3030-000

Absolute maximum ratings

Ta=25°C

Characteristic	Symbol	Rating	Unit
Reverse voltage	V_R	40	V
Repetitive peak forward current	${ m I_{FRM}}^*$	1.0	Α
Forward current	I_{F}	0.5	Α
Non-repetitive peak forward current(10ms)	I_{FSM}	2	Α
Junction temperature	T _j	150	°C
Storage temperature	T_{stg}	-55~150	°C

^{* :} $\delta = D/T = 0.33$ (T<1S)



^{*:} Unit ratings. Total rating=Unit rating×1.5

Electrical Characteristics

Ta=25°C

Characteristic	Symbol	Test Condition	Min.	Typ.	Max.	Unit
Forward voltage *	$V_{F(1)}$	$I_F=0.5A$	-	-	0.51	V
	V _{F(2)}	$I_F=1.0A$	1	1	0.62	V
Reverse current	I_{R}	V _R =40V	1	ı	20	μΑ
Total capacitance	C_T	V _R =40V, f=1MHz	1	14	-	pF

^{*} Pulse Test : Pulse width \leq 250us, Duty cycle \leq 2%

KSD-3030-000 2

Electrical Characteristic Curves

Fig. 1 Forward Voltage Characteristics

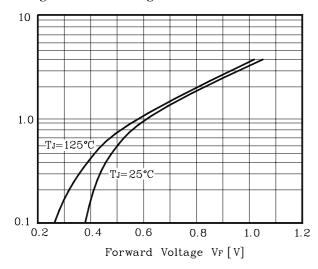


Fig. 2 Reverse Characteristics

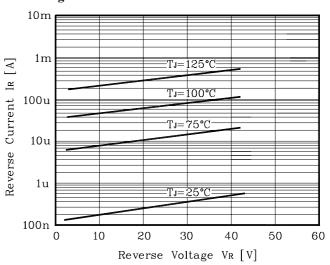
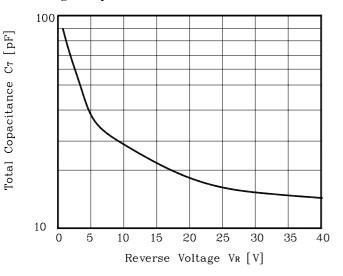


Fig. 3 Capacitance

Forward Current IF [A]



KSD-3030-000 3

These AUK products are intended for usage in general electronic equipments (Office and communication equipment, measuring equipment, domestic electrification, etc.).

Please make sure that you consult with us before you use these AUK products in equipments which require high quality and/or reliability, and in equipments which could have major impact to the welfare of human life(atomic energy control, airplane, spaceship, traffic signal, combustion central, all types of safety device, etc.).

AUK cannot accept liability to any damage which may occur in case these AUK products were used in the mentioned equipments without prior consultation with AUK.

KSD-3030-000 4