

2SC5812

Silicon NPN Epitaxial VHF/UHF wide band amplifier

REJ03G0757-0100 (Previous ADE-208-1468) Rev.1.00 Aug.10.2005

Application

• High power gain, Low noise figure at low power operation: $|S_{21}|^2 = 17 \text{ dB typ}$, NF = 1.0 dB typ ($V_{CE} = 1 \text{ V}$, $I_C = 5 \text{ mA}$, f = 900 MHz)

Outline



*MFPAK is a trademark of Renesas Technology Corp.

Absolute Maximum Ratings

 $(Ta = 25^{\circ}C)$

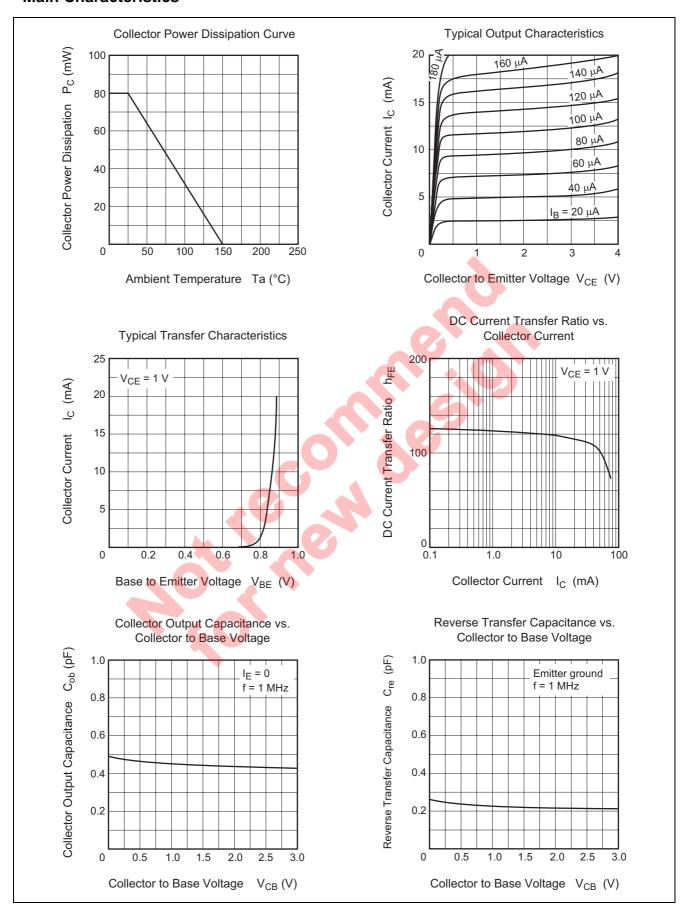
Item	Symbol	Ratings	Unit
Collector to base voltage	V _{CBO}	15	V
Collector to emitter voltage	V _{CEO}	4	V
Emitter to base voltage	V_{EBO}	1.5	V
Collector current	l _C	50	mA
Collector power dissipation	Pc	80	mW
Junction temperature	Tj	150	°C
Storage temperature	Tstg	-55 to +150	°C

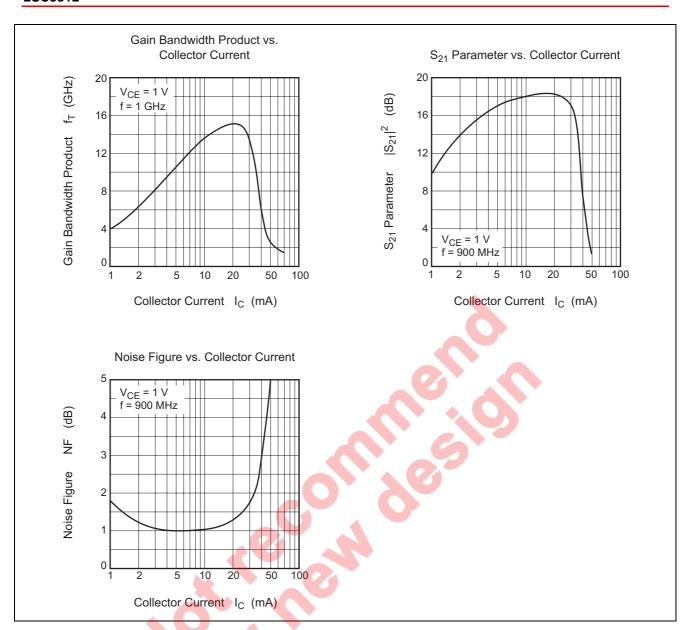
Electrical Characteristics

 $(Ta = 25^{\circ}C)$

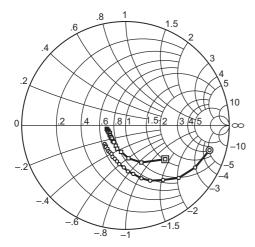
Item	Symbol	Min	Тур	Max	Unit	Test conditions
Collector to base breakdown voltage	V _{(BR)CBO}	15	_	_	V	$I_C = 10 \mu A, I_E = 0$
Collector cutoff current	I _{CBO}	_	_	0.1	μΑ	V _{CB} = 15 V, I _E = 0
Collector cutoff current	I _{CEO}	_	_	1	μΑ	$V_{CE} = 4 \text{ V}, R_{BE} = \infty$
Emitter cutoff current	I _{EBO}		_	0.1	μΑ	$V_{EB} = 0.8 \text{ V}, I_{C} = 0$
DC current transfer ratio	h _{FE}	100	120	150		$V_{CE} = 1 \text{ V}, I_C = 5 \text{ mA}$
Reverse transfer capacitance	C _{re}	_	0.2	_	pF	V _{CE} = 1 V, Emitter ground, f = 1 MHz
Collector output capacitance	C _{ob}	_	0.4	0.7	pF	$V_{CB} = 1 \text{ V}, I_E = 0,$ f = 1 MHz
Gain bandwidth product	f _⊤ (1)	8	11	_	GHz	$V_{CE} = 1V$, $I_C = 5$ mA
Gain bandwidth product	f _⊤ (2)	_	15	_	GHz	$V_{CE} = 1V$, $I_C = 20$ mA
Forward transmission coefficient	S ₂₁ ²	14	17	_	dB	$V_{CE} = 1 \text{ V, } I_{C} = 5 \text{ mA,}$ f = 900 MHz
Noise figure	NF	_	1.0	1.7	dB	$V_{CE} = 1 \text{ V, } I_{C} = 5 \text{ mA,}$ f = 900 MHz, $Z_{S} = Z_{L} = 50 \Omega$
	10			0		

Main Characteristics





S₁₁ Parameter vs. Frequency

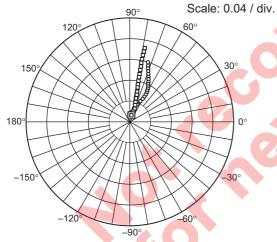


Test conditions: $\rm V_{CE}$ = 1 V , $\rm Z_{O}$ = 50 Ω 100 to 2000 MHz (100 MHz step)

⊚— (I_C = 5 mA)

□--- (I_C = 20 mA)

S₁₂ Parameter vs. Frequency

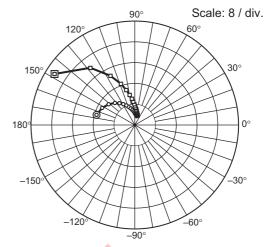


Test conditions: V_{CE} = 1 V , Z_{O} = 50 Ω 100 to 2000 MHz (100 MHz step)

 \bigcirc (I_C = 5 mA)

 \square (I_C = 20 mA)

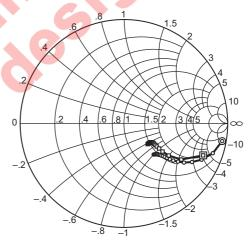
S₂₁ Parameter vs. Frequency



Test conditions: V_{CE} = 1 V , Z_{O} = 50 Ω 100 to 2000 MHz (100 MHz step)

 $-\infty$ (I_C = 5 mA) -- (I_C = 20 mA)

S₂₂ Parameter vs. Frequency



Test conditions: $\rm V_{CE}$ = 1 V , $\rm Z_{O}$ = 50 Ω 100 to 2000 MHz (100 MHz step)

⊚— (I_C = 5 mA)

□--- (I_C = 20 mA)

S Parameter

 $(V_{CE} = 1 \text{ V}, I_C = 5 \text{ mA}, Z_O = 50 \Omega)$

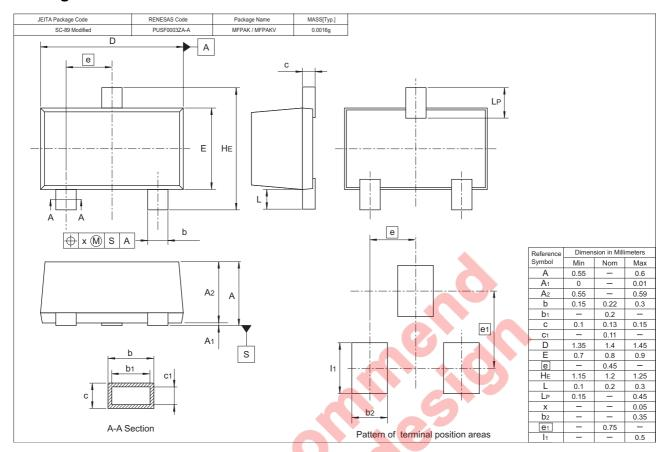
	S	11	S21		S12		S22	
f (MHz)	MAG	ANG	MAG	ANG	MAG	ANG	MAG	ANG
100	0.842	-16.3	15.23	164.9	0.015	80.2	0.963	-10.1
200	0.783	-31.7	14.17	152.2	0.027	72.9	0.904	-18.4
300	0.719	-44.6	12.84	141.4	0.037	66.8	0.826	-24.9
400	0.637	-55.4	11.41	131.8	0.045	62.9	0.754	-29.4
500	0.582	-65.9	10.25	124.8	0.051	60.8	0.691	-32.9
600	0.531	-73.2	9.16	118.6	0.056	60.1	0.638	-35.0
700	0.472	-80.9	8.22	113.1	0.061	59.7	0.595	-36.7
800	0.443	-87.0	7.49	108.9	0.065	60.0	0.561	-37.7
900	0.404	-92.3	6.80	104.6	0.069	60.7	0.530	-38.5
1000	0.377	-99.2	6.26	101.0	0.073	61.5	0.508	-39.1
1100	0.355	-103.4	5.80	98.1	0.077	62.8	0.490	-39.7
1200	0.337	-108.0	5.38	94.8	0.081	64.1	0.474	-40.4
1300	0.327	-112.6	5.04	92.4	0.085	65.0	0.461	-40.8
1400	0.305	-116.3	4.71	90.1	0.090	66.4	0.452	-41.7
1500	0.299	-120.3	4.45	87.7	0.094	67.5	0.440	-42.0
1600	0.297	-123.8	4.20	86.0	0.099	68.5	0.437	-42.8
1700	0.284	-127.7	3.98	83.6	0.104	70.0	0.428	-43.4
1800	0.282	-132.2	3.80	81.7	0.109	71.1	0.423	-44.3
1900	0.272	-134.3	3.62	79.8	0.114	72.0	0.418	-45.3
2000	0.268	-138.4	3.47	77.9	0.120	73.0	0.414	-46.0

Hotor

 $(V_{CE} = 1 \text{ V}, I_C = 20 \text{ mA}, Z_O = 50 \Omega)$

	S	11	S21		S12		S22	
f (MHz)	MAG	ANG	MAG	ANG	MAG	ANG	MAG	ANG
100	0.502	-40.3	36.64	147.5	0.013	76.3	0.824	-21.8
200	0.388	-66.7	27.85	127.8	0.021	70.3	0.653	-32.0
300	0.317	-84.6	21.13	116.2	0.027	69.3	0.531	-35.4
400	0.257	-99.2	16.75	108.5	0.034	72.2	0.460	-35.8
500	0.237	-109.6	13.87	103.5	0.040	73.6	0.416	-35.2
600	0.216	-115.5	11.77	99.5	0.047	75.0	0.387	-34.8
700	0.195	-125.0	10.19	96.1	0.054	75.6	0.367	-34.1
800	0.193	-129.2	9.00	93.5	0.060	76.3	0.352	-33.7
900	0.181	-135.9	8.03	90.8	0.068	77.1	0.340	-33.2
1000	0.179	-141.0	7.26	88.8	0.074	77.7	0.333	-33.3
1100	0.178	-142.4	6.66	86.8	0.081	78.1	0.326	-33.7
1200	0.176	-147.8	6.12	84.7	0.088	78.2	0.321	-34.0
1300	0.176	-150.0	5.68	83.2	0.094	78.4	0.317	-34.5
1400	0.166	-154.2	5.32	81.7	0.102	78.5	0.314	-35.1
1500	0.175	-158.0	4.97	80.0	0.109	78.6	0.311	-36.0
1600	0.172	-159.7	4.70	78.7	0.116	79.0	0.309	-36.8
1700	0.172	-162.4	4.43	77.0	0.123	78.9	0.307	-37.6
1800	0.179	-164.9	4.21	75.7	0.131	78.8	0.305	-38.6
1900	0.177	-166.8	4.01	74.3	0.138	78.7	0.304	-39.7
2000	0.183	-169.9	3.83	72.8	0.145	78.5	0.303	-40.8

Package Dimensions



Ordering Information

Part Name	Quantity	5	Shipping Container
2SC5812WG-TR-E	9000	φ 178	8 mm Reel, 8 mm Emboss Taping

Note: For some grades, production may be terminated. Please contact the Renesas sales office to check the state of production before ordering the product.

Renesas Technology Corp. Sales Strategic Planning Div. Nippon Bldg., 2-6-2, Ohte-machi, Chiyoda-ku, Tokyo 100-0004, Japan

Keep safety first in your circuit designs!

1. Renesas Technology Corp. puts the maximum effort into making semiconductor products better and more reliable, but there is always the possibility that trouble may occur with them. Trouble with semiconductors may lead to personal injury, fire or property damage.

Remember to give due consideration to safety when making your circuit designs, with appropriate measures such as (i) placement of substitutive, auxiliary circuits, (ii) use of nonflammable material or (iii) prevention against any malfunction or mishap.

Notes regarding these materials

Notes regarding these materials are intended as a reference to assist our customers in the selection of the Renesas Technology Corp. product best suited to the customer's application; they do not convey any license under any intellectual property rights, or any other rights, belonging to Renesas Technology Corp. or a third party.

2. Renesas Technology Corp. assumes no responsibility for any damage, or infringement of any third-party's rights, originating in the use of any product data, diagrams, charts, programs, algorithms, or circuit application examples contained in these materials.

3. All information contained in these materials, including product data, diagrams, charts, programs and algorithms represents information on products at the time of publication of these materials, and are subject to change by Renesas Technology Corp. without notice due to product improvements or other reasons. It is therefore recommended that customers contact Renesas Technology Corp. or an authorized Renesas Technology Corp. product distributor for the latest product information before purchasing a product listed herein.

The information described here may contain technical inaccuracies or typographical errors.

Renesas Technology Corp. assumes no responsibility for any damage, liability, or other loss rising from these inaccuracies or errors.

Please also pay attention to information published by Renesas Technology Corp. by various means, including the Renesas Technology Corp. Semiconductor home page (http://www.renesas.com).

A. When using any or all of the information contained in these materials, including product data, diagrams, charts, programs, and algorithms, please be sure to evaluate all information as a total system before making a final decision on the applicability of the information and products. Renesas Technology Corp. assumes no responsibility for any damage, liability or other loss resulting from the information contained herein.

5. Renesas Technology Corp. semiconductors are not designed or manufactured for use in a device or system that is used under circumstances in which human life is potentially at stake. Please contact Renesas Technology Corp. or an authorized Renesas Technology Corp. product distributor when considering the use of a product contained herein for any specific purposes, such as apparatus or systems for transportation, vehicular, medical, aerospace, nuclear, or undersea repeater use.

use.

6. The prior written approval of Renesas Technology Corp. is necessary to reprint or reproduce in whole or in part these materials.

7. If these products or technologies are subject to the Japanese export control restrictions, they must be exported under a license from the Japanese government and cannot be imported into a country other than the approved destination.

Any diversion or reexport contrary to the export control laws and regulations of Japan and/or the country of destination is prohibited.

8. Please contact Renesas Technology Corp. for further details on these materials or the products contained therein.



RENESAS SALES OFFICES

http://www.renesas.com

Refer to "http://www.renesas.com/en/network" for the latest and detailed information.

Renesas Technology America, Inc. 450 Holger Way, San Jose, CA 95134-1368, U.S.A Tel: <1> (408) 382-7500, Fax: <1> (408) 382-7501

Renesas Technology Europe Limited
Dukes Meadow, Millboard Road, Bourne End, Buckinghamshire, SL8 5FH, U.K.
Tel: <44> (1628) 585-100, Fax: <44> (1628) 585-900

Renesas Technology Hong Kong Ltd.
7th Floor, North Tower, World Finance Centre, Harbour City, 1 Canton Road, Tsimshatsui, Kowloon, Hong Kong Tel: <852> 2265-6688, Fax: <852> 2730-6071

Renesas Technology Taiwan Co., Ltd. 10th Floor, No.99, Fushing North Road, Taipei, Taiwan Tel: <886> (2) 2715-2888, Fax: <886> (2) 2713-2999

Renesas Technology (Shanghai) Co., Ltd. Unit2607 Ruijing Building, No.205 Maoming Road (S), Shanghai 200020, China Tel: <86> (21) 6472-1001, Fax: <86> (21) 6415-2952

Renesas Technology Singapore Pte. Ltd.

1 Harbour Front Avenue, #06-10, Keppel Bay Tower, Singapore 098632 Tel: <65> 6213-0200, Fax: <65> 6278-8001

Renesas Technology Korea Co., Ltd.Kukje Center Bldg. 18th Fl., 191, 2-ka, Hangang-ro, Yongsan-ku, Seoul 140-702, Korea Tel: <82> 2-796-3115, Fax: <82> 2-796-2145

Renesas Technology Malaysia Sdn. Bhd. Unit 906, Block B, Menara Amcorp, Amcorp Trade Centre, No.18, Jalan Persiaran Barat, 46050 Petaling Jaya, Selangor Darul Ehsan, Malaysia Tel: <603> 7955-9390, Fax: <603> 7955-9510