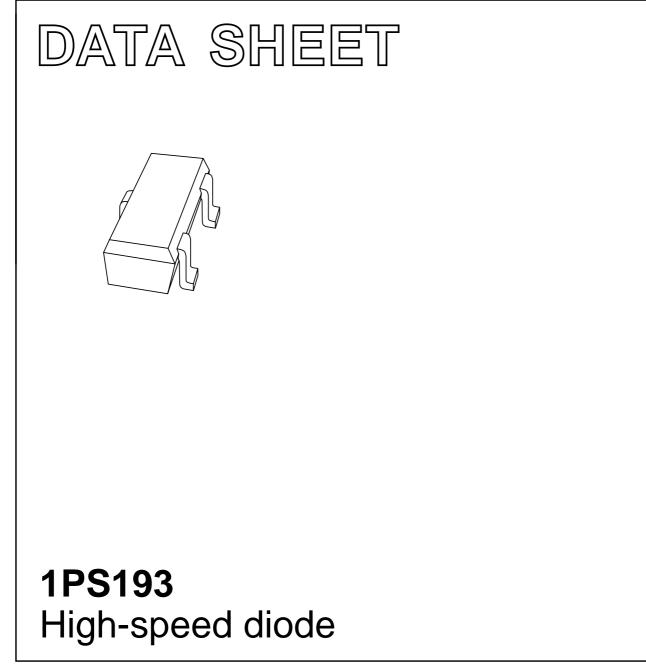
## DISCRETE SEMICONDUCTORS



Product specification Supersedes data of April 1996 1996 Sep 11



# Product specification

## 1PS193

### FEATURES

- Small plastic SMD package
- High switching speed: max. 4 ns
- Continuous reverse voltage: max. 80 V
- Repetitive peak reverse voltage: max. 85 V
- Repetitive peak forward current: max. 500 mA.

#### APPLICATIONS

• High-speed switching in e.g. surface mounted circuits.

#### DESCRIPTION

The 1PS193 is a high-speed switching diode, fabricated in planar technology, and encapsulated in the small plastic SMD SC59 package.

#### PINNING

PIN	DESCRIPTION
1	anode
2	not connected
3	cathode

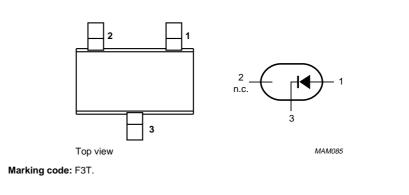


Fig.1 Simplified outline (SC59) and symbol.

#### LIMITING VALUES

In accordance with the Absolute Maximum Rating System (IEC 134).

SYMBOL	PARAMETER	CONDITIONS	MIN.	MAX.	UNIT
V <sub>RRM</sub>	repetitive peak reverse voltage		_	85	V
V <sub>R</sub>	continuous reverse voltage		_	80	V
I <sub>F</sub>	continuous forward current	see Fig.2; note 1	_	215	mA
I <sub>FRM</sub>	repetitive peak forward current		_	500	mA
I <sub>FSM</sub>	non-repetitive peak forward current	square wave; T <sub>j</sub> = 25 °C prior to surge			
		t = 1 μs	_	4	A
		t = 1 s	_	0.5	A
P <sub>tot</sub>	total power dissipation	T <sub>amb</sub> = 25 °C; note 1	_	250	mW
T <sub>stg</sub>	storage temperature		-65	+150	°C
Т <sub>ј</sub>	junction temperature		_	150	°C

#### Note

1. Device mounted on an FR4 printed-circuit board.

### 1PS193

### ELECTRICAL CHARACTERISTICS

 $T_j$  = 25 °C; unless otherwise specified.

SYMBOL	PARAMETER	CONDITIONS	TYP.	MAX.	UNIT
V <sub>F</sub>	forward voltage	see Fig.3			
		I <sub>F</sub> = 1 mA	610	-	mV
		I <sub>F</sub> = 10 mA	740	-	mV
		I <sub>F</sub> = 50 mA	_	1.0	V
		I <sub>F</sub> = 100 mA	_	1.2	V
I <sub>R</sub>	reverse current	see Fig.4			
		V <sub>R</sub> = 25 V	_	30	nA
		V <sub>R</sub> = 80 V	_	0.5	μA
		V <sub>R</sub> = 25 V; T <sub>j</sub> = 150 °C	_	30	μA
		$V_R = 80 V; T_j = 150 °C;$	_	100	μA
C <sub>d</sub>	diode capacitance	$f = 1 MHz; V_R = 0; see Fig.5$	_	1.5	pF
t <sub>rr</sub>	reverse recovery time	when switched from $I_F = 10$ mA to $I_R = 10$ mA; $R_L = 100 \Omega$ ;	_	4	ns
		measured at $I_R = 1 \text{ mA}$ ; see Fig.6			
V <sub>fr</sub>	forward recovery voltage	when switched from $I_F = 10$ mA; $t_p = 20$ ns; see Fig.7	_	1.75	V

### THERMAL CHARACTERISTICS

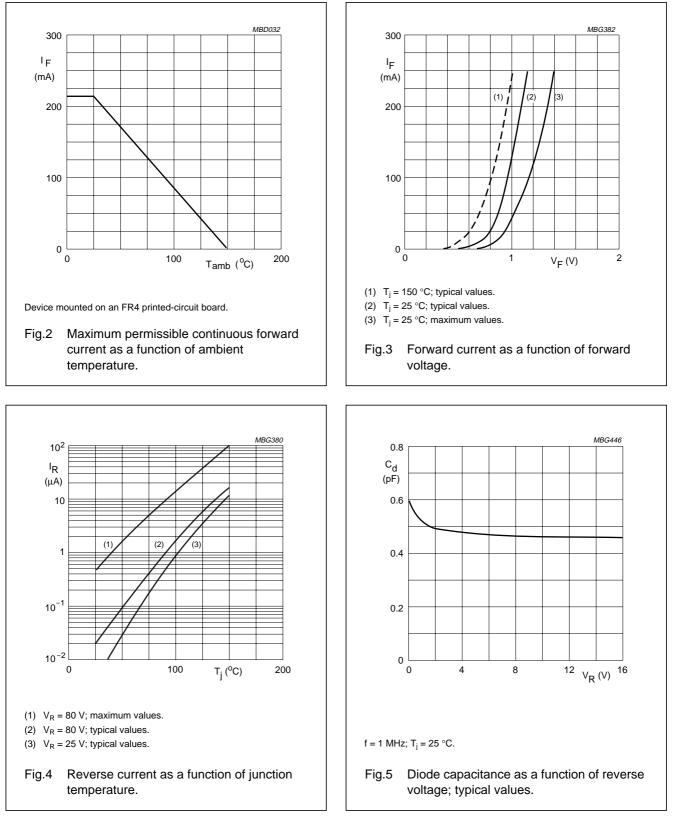
SYMBOL	PARAMETER	CONDITIONS	VALUE	UNIT
R <sub>th j-tp</sub>	thermal resistance from junction to tie-point		250	K/W
R <sub>th j-a</sub>	thermal resistance from junction to ambient	note 1	500	K/W

#### Note

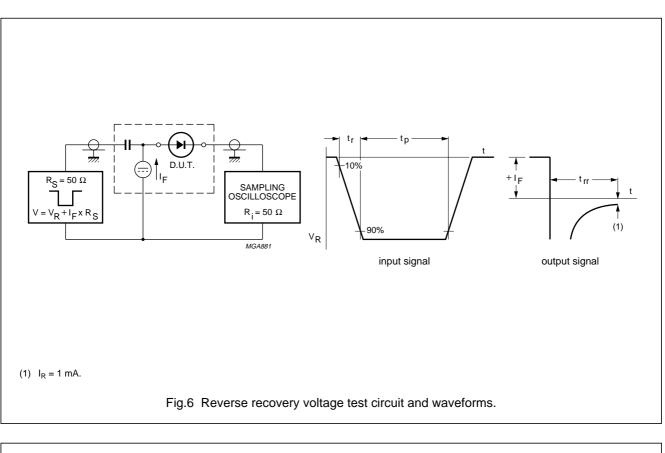
1. Device mounted on an FR4 printed-circuit board.

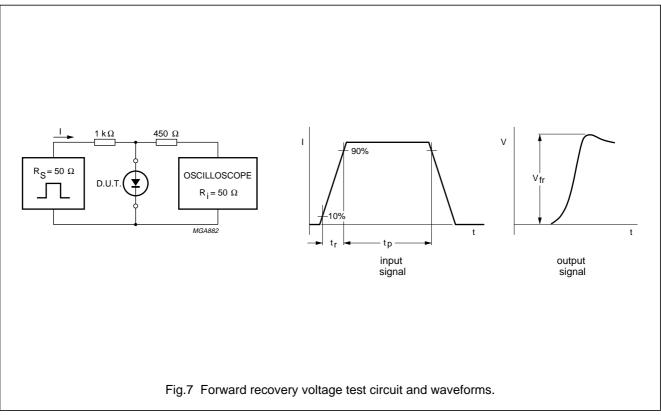
### 1PS193

#### **GRAPHICAL DATA**



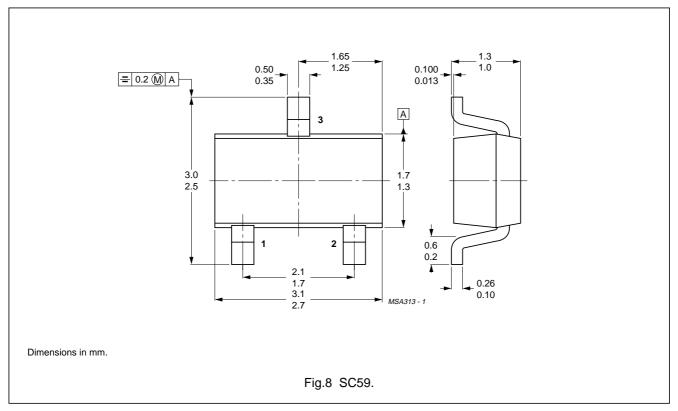
### 1PS193





## 1PS193

#### PACKAGE OUTLINE



#### DEFINITIONS

Data Sheet Status		
Objective specification	This data sheet contains target or goal specifications for product development.	
Preliminary specification	This data sheet contains preliminary data; supplementary data may be published later.	
Product specification	This data sheet contains final product specifications.	

#### Limiting values

Limiting values given are in accordance with the Absolute Maximum Rating System (IEC 134). Stress above one or more of the limiting values may cause permanent damage to the device. These are stress ratings only and operation of the device at these or at any other conditions above those given in the Characteristics sections of the specification is not implied. Exposure to limiting values for extended periods may affect device reliability.

#### Application information

Where application information is given, it is advisory and does not form part of the specification.

#### LIFE SUPPORT APPLICATIONS

These products are not designed for use in life support appliances, devices, or systems where malfunction of these products can reasonably be expected to result in personal injury. Philips customers using or selling these products for use in such applications do so at their own risk and agree to fully indemnify Philips for any damages resulting from such improper use or sale.