

SILICON SWITCHING DIODE 1SS303

HIGH SPEED SWITCHING SILICON EPITAXIAL DOUBLE DIODE : COMMON ANODE

FEATURES

- Low capacitance: Ct = 2.5 pF TYP.
- High speed switching: trr = 4.0 ns MAX.
- Wide applications including switching, limitter, clipper.
- Double diode configuration assures economical use.

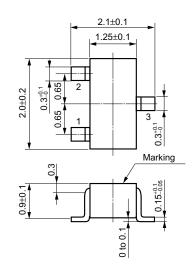
ABSOLUTE MAXIMUM RATINGS

Maximum Voltages and Currents (T_A = 25°C)

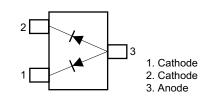
	Peak Reverse Voltage	V_{RM}	75	V	
	DC Reverse Voltage	V_{R}	50	V	
	Surge Current (1 μ s) Note	IFSM	6.0	Α	
	Surge Current (1 µs)	IFSM	4.0	Α	
	Peak Forward Current Note	lғм	450	mA	
	Peak Forward Current	IFM	300	mA	
	Average Rectified Current Note	lo	150	mA	
	Average Rectified Current	lo	100	mA	
Maximum Temperatures					
	Junction Temperature	T_j	150	°C	
	Storage Temperature Range	Tstg	-55 to + 150	°C	
Thermal Resistance					
	Junction to Ambient Note	Rth(j-a)	1.0	°C/mW	
	Junction to Ambient	$R_{th(j-a)}$	0.85	°C/mW	

Note Both diodes loaded simultaneously.

PACKAGE DIMENSIONS (Unit: mm)



CONNECTION DIAGRAM (Top View)



Marking: A4

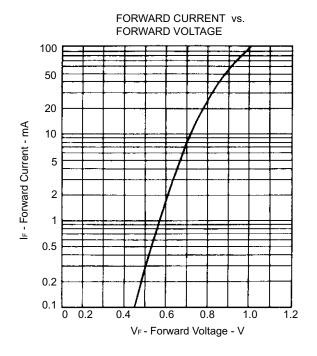
ELECTRICAL CHARACTERISTICS (TA = 25°C)

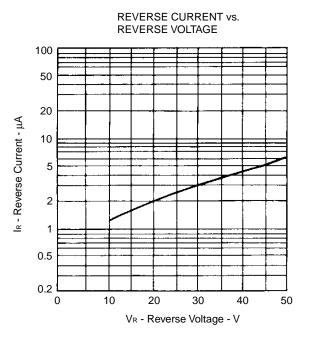
		,				
CHARACTERISTICS	SYMBOL	TEST CONDITIONS	MIN.	TYP.	MAX.	UNIT
Forward Voltage	V _{F1}	IF = 10 mA		0.72	1.0	V
	V _{F2}	IF = 50 mA		0.88	1.1	V
	V _{F3}	IF = 100 mA		1.0	1.2	V
Reverse Current	I R	V _R = 50 V			0.1	μΑ
Capacitance	Ct	V _R = 0 V, f = 1.0 MHz		2.5	4.0	pF
Reverse Recovery Time	trr	See Test Circuit.			4.0	ns

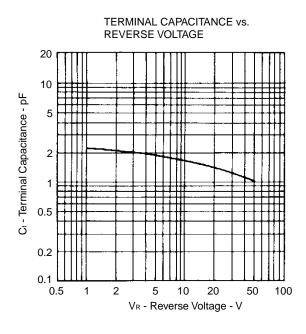
The information in this document is subject to change without notice. Before using this document, please confirm that this is the latest version. Not all devices/types available in every country. Please check with local NEC representative for availability and additional information.

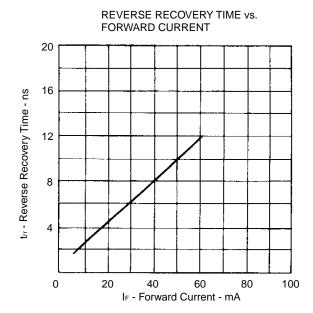


TYPICAL ELECTRICAL CURVES (TA = 25°C)



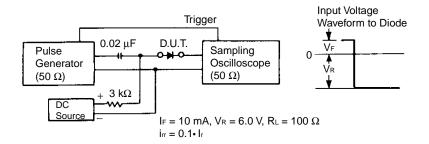


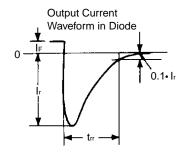






REVERSE RECOVERY TIME (trr) TEST CIRCUIT





3

- The information in this document is current as of July, 2002. The information is subject to change
 without notice. For actual design-in, refer to the latest publications of NEC's data sheets or data
 books, etc., for the most up-to-date specifications of NEC semiconductor products. Not all products
 and/or types are available in every country. Please check with an NEC sales representative for
 availability and additional information.
- No part of this document may be copied or reproduced in any form or by any means without prior written consent of NEC. NEC assumes no responsibility for any errors that may appear in this document.
- NEC does not assume any liability for infringement of patents, copyrights or other intellectual property rights of
 third parties by or arising from the use of NEC semiconductor products listed in this document or any other
 liability arising from the use of such products. No license, express, implied or otherwise, is granted under any
 patents, copyrights or other intellectual property rights of NEC or others.
- Descriptions of circuits, software and other related information in this document are provided for illustrative
 purposes in semiconductor product operation and application examples. The incorporation of these
 circuits, software and information in the design of customer's equipment shall be done under the full
 responsibility of customer. NEC assumes no responsibility for any losses incurred by customers or third
 parties arising from the use of these circuits, software and information.
- While NEC endeavours to enhance the quality, reliability and safety of NEC semiconductor products, customers
 agree and acknowledge that the possibility of defects thereof cannot be eliminated entirely. To minimize
 risks of damage to property or injury (including death) to persons arising from defects in NEC
 semiconductor products, customers must incorporate sufficient safety measures in their design, such as
 redundancy, fire-containment, and anti-failure features.
- NEC semiconductor products are classified into the following three quality grades:
 - "Standard", "Special" and "Specific". The "Specific" quality grade applies only to semiconductor products developed based on a customer-designated "quality assurance program" for a specific application. The recommended applications of a semiconductor product depend on its quality grade, as indicated below. Customers must check the quality grade of each semiconductor product before using it in a particular application.
 - "Standard": Computers, office equipment, communications equipment, test and measurement equipment, audio and visual equipment, home electronic appliances, machine tools, personal electronic equipment and industrial robots
 - "Special": Transportation equipment (automobiles, trains, ships, etc.), traffic control systems, anti-disaster systems, anti-crime systems, safety equipment and medical equipment (not specifically designed for life support)
 - "Specific": Aircraft, aerospace equipment, submersible repeaters, nuclear reactor control systems, life support systems and medical equipment for life support, etc.

The quality grade of NEC semiconductor products is "Standard" unless otherwise expressly specified in NEC's data sheets or data books, etc. If customers wish to use NEC semiconductor products in applications not intended by NEC, they must contact an NEC sales representative in advance to determine NEC's willingness to support a given application.

(Note)

- (1) "NEC" as used in this statement means NEC Corporation and also includes its majority-owned subsidiaries.
- (2) "NEC semiconductor products" means any semiconductor product developed or manufactured by or for NEC (as defined above).