**■ PACKAGE OUTLINE** 

NJM2406F

### SINGLE COMPARATOR

#### **■ GENERAL DESCRIPTION**

The NJM2406F is a single comparator of ultra miniature surface mount package.

The NJM2406F is suitable for small electronic equipments and hybrid circuits.

### **■ FEATURES**

Operating Voltage

 $(2.5V \sim 7V)$ 

Single Supply Operation

- Mounted in Ultra Miniature Package 2.9×1.5mm (1/5 of DMP-8 package)
- Ground Shield Plate between + Input and Output
- Ground Shield Plate between + Input and Input
- Suitable Pin Arrangement for Application
- Package Outline

MTP5

Bipolar Technology

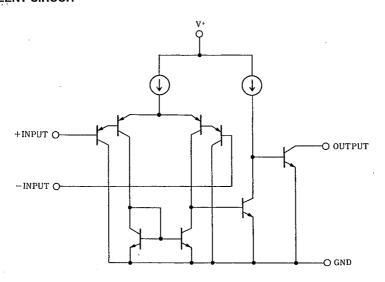
#### **■ PIN CONFIGURATION**



PIN FUNCTION

- 1. -INPUT
- 2. GND
- 3. +INPUT
- 4. OUTPUT
- E 1/1+

### **■ EQUIVALENT CIRCUIT**



### **■ ABSOLUTE MAXIMUM RATINGS**

(Ta=25℃)

D. D. L. 120000	[a, y, 4a, a, ]	n	UNIT	
PARAMETER	SYMBOL	RATINGS		
Supply Voltage	V* ·	7		
Differential Input Voltage	V <sub>ID</sub>	7	V	
Input Voltage	Vin	-0.3 to 7	V	
Power Dissipation	P <sub>D</sub>	200	mΨ	
Output to Negative Supply Voltage	Vsus	20	V	
Operating Temperature Range	Topr	-40~+85	C	
Storage Temperature Range	Tstg	-40~+125	°C	

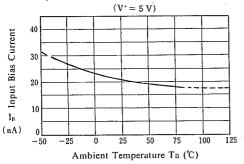
### ■ ELECTRICAL CHARACTERISTICS

(V<sup>+</sup>=5V, Ta=25℃)

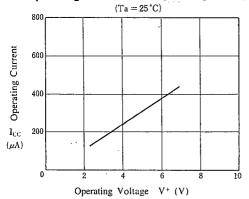
and the second s						
PARAMETER	SYMBOL	TEST CONDITION	MIN.	TYP.	MAX.	UNIT
Input Offset Voltage Input Offset Current Input Bias Current Input Common Mode Voltage Range Large Signal Voltage Gain Response Time Output Sink Current Output Saturation Voltage Output Leakage Current Operating Current	VIO IIO IB VICM Av tr ISINK VSAT ILEAK ICC	$\begin{split} R_S = &0\Omega, \ V_O = 1.4V \\ R_L = &15k\Omega \\ R_L = &5.1k\Omega \\ V_{1N}^- = &1V, \ V_{1N}^+ = &0V, \ V_O = 1.5V \\ V_{1N}^- = &1V, \ V_{1N}^+ = &0V, \ I_{SINK} = &5mA \\ V_{1N}^- = &0V, \ V_{1N}^+ = &1V, \ V_O = &20V \end{split}$	 0~3.5  6  200	1 20 — 106 1.5 — 300 —	7 50 250 — — — 500 1 800	mV nA nA V dB μs mA mV μA

#### **TYPICAL CHARACTERISTICS**

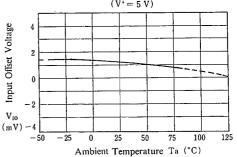
### Input Bias Current vs. Temperature



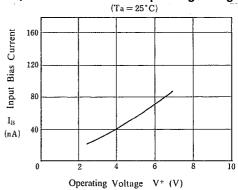
### Operating Current vs. Operating Voltage



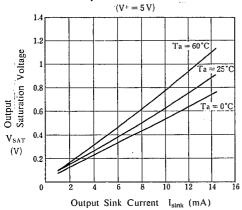
# Input Offset Voltage vs. Temperature $(V^* = 5 V)$



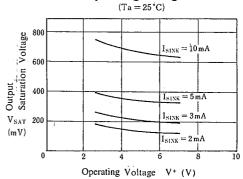
### Input Bias Current vs. Operating Voltage



# Output Saturation Voltage vs. Output Sink Current

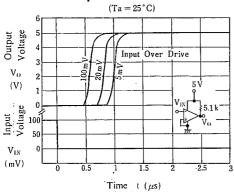


# Output Saturation Voltage vs. Operating Voltage

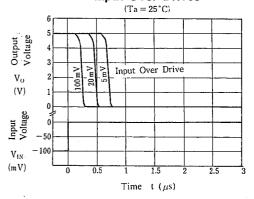


#### **■ TYPICAL CHARACTERISTICS**

# Response Time for Various Input Over Drives



# Response Time for Various Input Over Drives



## **NJM2406**

## **MEMO**

[CAUTION]
The specifications on this databook are only given for information , without any guarantee as regards either mistakes or omissions. The application circuits in this databook are described only to show representative usages of the product and not intended for the guarantee or permission of any right including the industrial rights.