

### **B320 thru B340**

# SURFACE MOUNT SCHOTTKY BARRIER RECTIFIERS

REVERSE VOLTAGE - 20 to 40 Volts FORWARD CURRENT - 3.0 Amperes

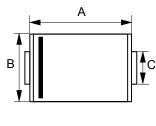
#### **FEATURES**

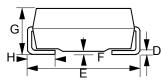
- For surface mounted application
- · Metal-Semiconductor junction with guard ring
- · Epitaxial construction
- Very Low forward voltage drop
- · High current capability
- Plastic material has UL flammability classification 94V-0
- For use in low voltage, high frequency inverters, free wheeling, and polarity protection application
- IEC 61000-4-2, level 4 (ESD), > 15KV (air)

#### **MECHANICAL DATA**

- · Case: Molded plastic
- · Polarity: Color band denotes cathode
- · Weight: 0.007 ounces, 0.21 grams

### <u>SMC</u>





SMC					
DIM.	MIN.	MAX.			
Α	6.60	7.11			
В	5.59	6.22			
С	2.92	3.18			
D	0.15	0.31			
Е	7.75	8.13			
F	0.05	0.20			
G	2.01	2.50			
Н	0.76	1.52			
All Dimensions in millimeter					

#### MAXIMUM RATINGS AND ELECTRICAL CHARACTERISTICS

Ratings at 25°C ambient temperature unless otherwise specified.

CHARACTERISTICS	SYMBOL	B320	B330	B340	UNIT
Maximum Repetitive Peak Reverse Voltage	$V_{RRM}$	20	30	40	V
Maximum RMS Voltage	V <sub>RMS</sub>	14	21	28	V
Maximum DC Blocking Voltage	VDC	20	30	40	Α
Maximum Average Forward Rectified Current @TL=100°C	I <sub>AV</sub>		3.0		Α
Peak Forward Surge 8.3ms single half sine-wave superimposed on rated load	I <sub>FSM</sub>	100			Α
Maximum Forward Voltage at 3.0A DC	V <sub>F</sub>	0.5			V
Maximum DC Reverse Current @Tj=25°C at Rated DC Blocking Voltage @Tj=100°C	I <sub>R</sub>	0.15 15			mA
Typical Junction Capacitance (Note 1)	Cj	230			pF
Typical Thermal Resistance (Note 2, 4)	R⊖ <sub>JL</sub>	18		°C/W	
Typical Thermal Resistance (Note 3, 4)	R⊕JA	60		°C/W	
Operating Junction Temperature Range	Tj	-55 to +125		°C	
Storage Temperature Range	T <sub>STG</sub>	-55 to +150			°C

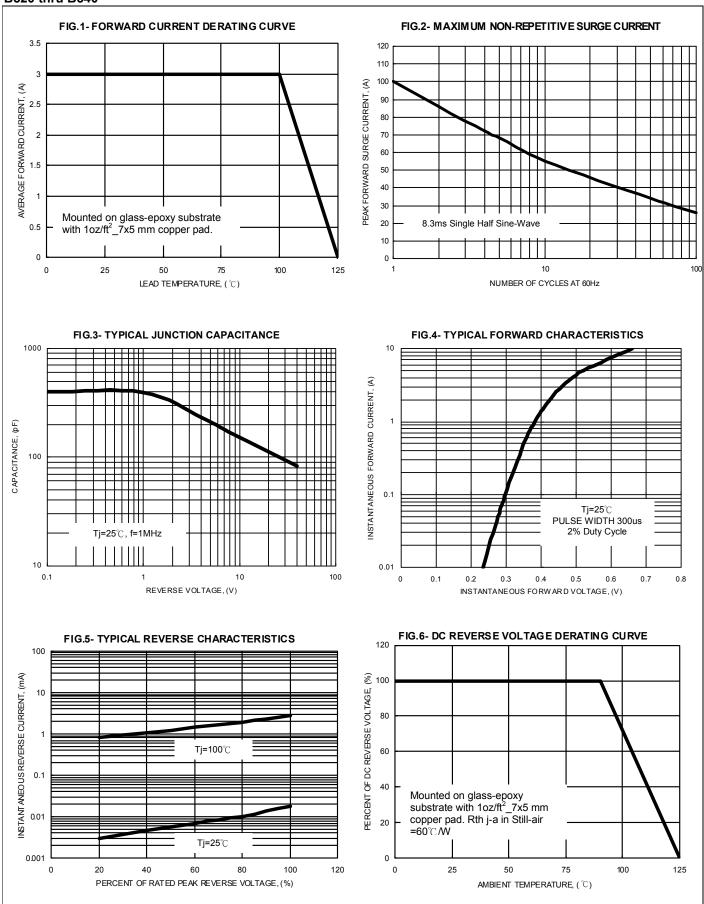
Note: (1) Measured at 1.0MHz and applied reverse voltage of 4.0V DC...

- (2) Thermal Resistance Junction to Lead
- (3) Thermal Resistance Junction to Ambient
- (4) Unit mounted on glass epoxy substrate 1oz/ft2 7x5 mm copper pad.

REV.4, Mar-2012, KSHC07

## RATING AND CHARACTERISTIC CURVES B320 thru B340







### **Important Notice and Disclaimer**

LSC reserves the right to make changes to this document and its products and specifications at any time without notice. Customers should obtain and confirm the latest product information and specifications before final design, purchase or use.

LSC makes no warranty, representation or guarantee regarding the suitability of its products for any particular purpose, nor does LSC assume any liability for application assistance or customer product design. LSC does not warrant or accept any liability with products which are purchased or used for any unintended or unauthorized application.

No license is granted by implication or otherwise under any intellectual property rights of LSC.

LSC products are not authorized for use as critical components in life support devices or systems without express written approval of LSC.